



Narula Institute of Technology

NAAC 'A' Accredited | NIRF Ranked College | Affiliated by MAKAUT

ONLINE ADMISSION PROCESS (2024 - 2025)

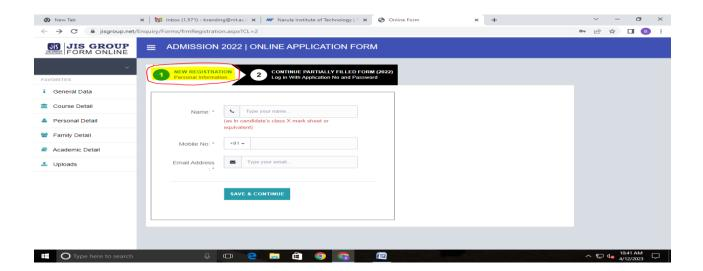
All the students who wish to get admission in Narula Institute of Technology have to fill the online application form as per below written rules:

Registration Process for Application:

1. First of all open Narula Institute of Technology official website, through the following link: https://www.nit.ac.in/

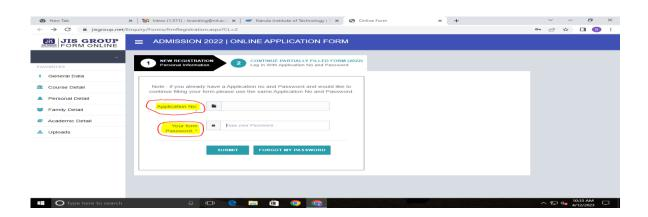


- 2. Click on "online Admission application form : Apply Now"
- 3. Then Click on "1. New Registration"



- 4. Enter Name (in Capital), Valid Mobile No., Valid email id
- 5. An OTP will send on given Mobile No and email id

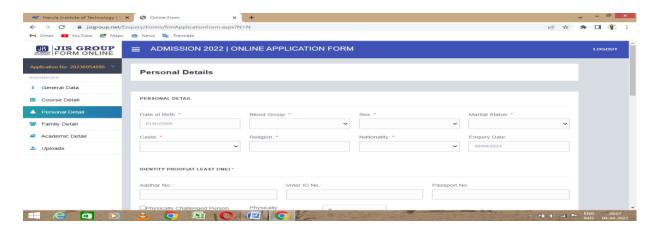
- 6. Put the OTP and fill the captcha then click on "Save and Continue"
- 7. An application Id and Password will be generated and same will be sent to the given email id
- 8. Click on "**Next**" (if logged out then click on "2. Continue Partially Filled form 2023" then put application Id and Password).



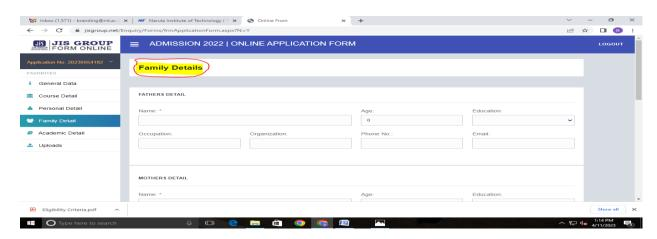
Application Form Fill up:

1. Fill 'Course Details', 'Personal Details', 'Family Details', Academic Details' accordingly and then 'Upload' the required documents as per specified format and size and submit the application form.

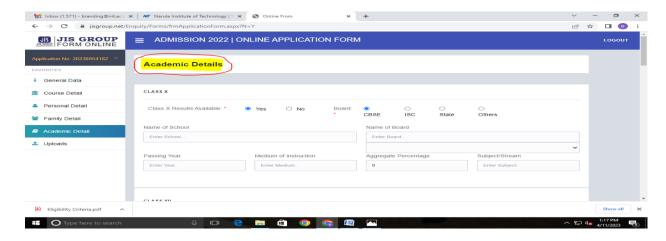
PERSONAL DETAILS:



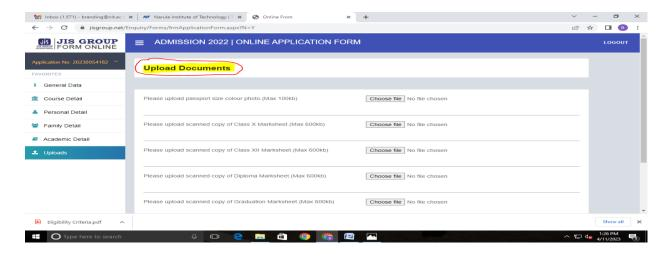
FAMILY DETAILS:



ACADEMIC DETAILS:



UPLOAD DOCUMENTS:

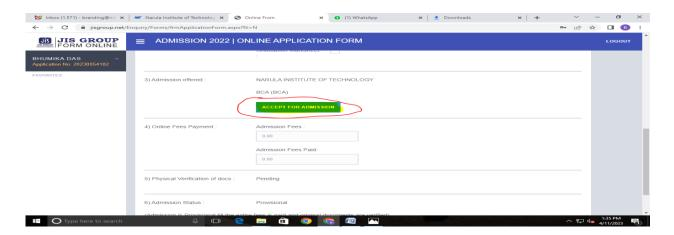


2. Students have to fill up the application form, specially Mandatory fields (*) and then click on Submit Button.

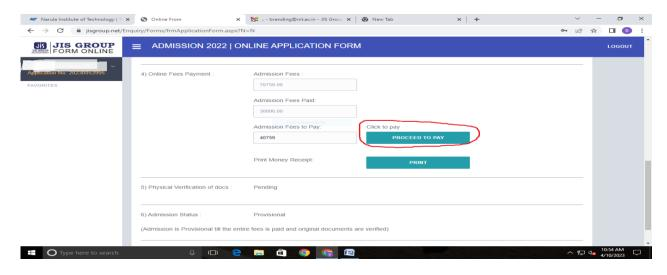
Note: After submit the application form students have to upload their own picture & Mark sheets of all the academic year (Photo with in 100kb and other documents must be within 600kb)

Final Admission Process:

- 1. Admission offer will be sent after successfully verification of the uploaded documents
- 2. Log in again to accept the admission offer (Refresh if already logged in)



- 3. After accepting the admission offer (Students must contact with the Admission cell) college will activate the "Payment Option"
- 4. Then click on the "Proceed to Pay" and pay the requisite fees for admission.



In this way students can complete their Online Admission.

For Admission Assistance: 8902496651, 6291977702, and 8100192401.

DOCUMENTS REQUIRED AT THE TIME OF ADMISSION (ORIGINAL & PHOTOCOPY)

- 1. 10th Admit Card
- 2. 10th, 10+2/ Diploma Mark sheet
- 3. Graduation level Mark sheet (All semester/ Year for PG level)
- 4. Allotment Card issued by the concerned Board /Institute as applicable.
- 5. Admit and Rank card of relevant Entrance Examination as applicable
- 6. Domicile Certificate (Only WB Domiciled Candidates)
- 7. 2 stamp size colour photo
- 8. Id proof (Aadhar Card)